
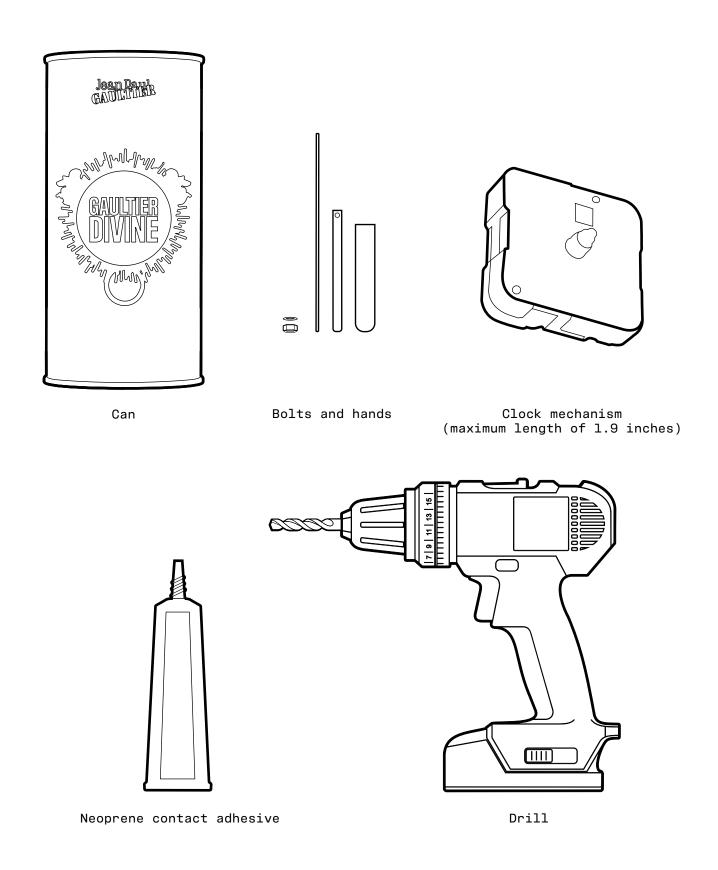
## CLOCK



Jean Paul GAULTTER

## WHAT YOU WILL NEED



The methods for recycling our fragrance cans are recommendations only; please use all tools and materials safely. Take all necessary safety precautions and follow all the instructions for use of the suggested tools and materials.

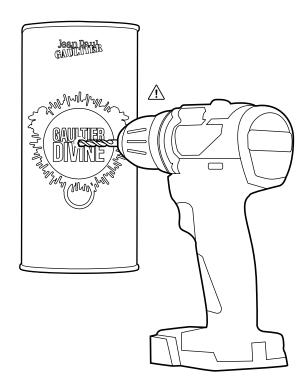
Jean Paul Gaultier declines all liability for damages that may result from following these tutorials and/or the use of the recommended materials/tools.

З

## Remove the red base.



Drill a hole in the center of the box.



/ Be careful. Operating a drill can be dangerous.



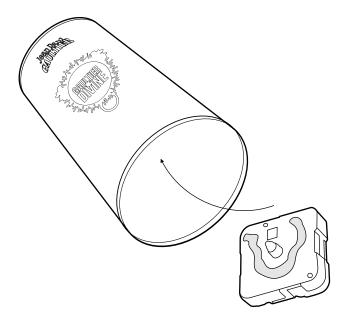
Carefully insert the clock mechanism into the hole from the bottom up.

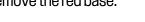
Apply a generous amount of neoprene

adhesive to the clock mechanism

to secure it inside the box.

\*Moisture resistant and ideal for metal. Handling adhesives can be dangerous.







## Once the adhesive has dried, insert the bolt first, then the second hand, the minute hand and finally the hour hand.



